

K3MJW 2335 Turkey Ridge Road New Kensington, PA 15068



Q5er – The Official Newsletter of the Skyview Radio Society



2022 is Skyview's 62nd Anniversary !!



The Skyview Radio Society Clubhouse is the "Every Tuesday Place"...

Something is going on at 'the joint' each and every Tuesday evening, from about 1900 hours to whenever. See the general schedule of Tuesday events on the Skyview Web Page: <u>http://www.skyviewradio.net</u> For the latest up-to-date plan, check the Groups.io Reflector at : <u>https://groups.io/g/K3MJW</u>

Directions are on: http://www.skyviewradio.net

Guests are always welcome !!

From the Editor

At the last Skyview Business Meeting, Bob -WC3O asked us if we were getting anything out of the N1MMM+ articles that he has been writing. He said there is so much in the N1MM+ software that is a big task to try to distill it into simpler terms.

On the slim chance that there are more newsletter readers than there are people who attend the General Business Meetings, I thought that I would ask you readers that question.

Please send me an email (k3jzd@arrl.net) if you are getting anything out of Bob's N1MM+ articles and would like to see him continue to try to cover another N1MM+ feature or two in each future newsletter issue.

Jody - K3JZD

Ham Radio is a Contact Sport

From the Treasurer

As you saw on the first page, our Swap & Shop will be held in August. All Skyview members are invited to assist during this fund raising event.

Setup will occur on Saturday August 27th. All who are available can come to the clubhouse some time between 0900 and 1000 to assist with the setup.

The event will be held on Sunday, August 28th. You have to contact John - WA3KFS to get signed up for a time slot for some event work assignment. Slots are available from 0600 until 1300. No experience required. John pairs new volunteers with experienced volunteers. John is available at the joint on Tuesday evenings and on the Thursday evening net

Tear down and cleanup begins at 1300 on Sunday . More hands are always needed

Jody - K3JZD

Use the Skyview Facilities At Your Own Risk.

Follow <u>https://groups.io/g/K3MJW</u> for updates.

Skyview Radio Society is recognized by the Internal Revenue Service as a charitable non-profit organization underSection 501(c)(3) of the IRS Code.Donations to Skyview are tax deductible to the extent permitted by law.

Here is another issue.

Not saying it is the last one that I will publish. <u>But</u> it could be

Jody - K3JZD

(This is a THIN ISSUE—It could have been a VERY THIN ISSUE)

Get your facts first, then you can distort them as you please. - Mark Twain

July Business Meeting Minutes

Skyview Radio Society Monthly Business Meeting – July 5, 2022

Call to Order: 7:30 PM by President Scott Gliebe, AC3GB.

Attending – 23 members: WA3HGW, N3WMC, K3FAZ, KC3LHW, W3BUW, K3STL, AC3GB, N3TIN, NK3P, WA3LCY, KC3UIJ, AC3IE, KC3PXQ, N2MA, WC3O, AB3GY, KQ3S, K3JZD, AJ3O, AG3I, KB3EYY, WA3KFS AND WQ3Q.

Prior Meeting Minutes: The minutes of the June 7, 2022 meeting were distributed for member review. A motion to accept the minutes as presented was made by W3BUW and seconded by NK3P. The motion passed without objection.

Treasurer's Report: Treasurer Jody, K3JZD, reviewed the latest financial report. The financial report as of 30 June 2022 is attached. The treasury is in good shape and revenue is running a bit ahead or projections. The largest expense this month was propane refill, which was less than the previous fill up. A motion to accept the Treasurer's Report as presented was made by KC3PXQ and seconded by WA3LCY. The motion passed without objection.

Membership Report: Tom, AB3GY, advised there is one new member applications this month. AB3GY made a motion to open the membership rolls. WA3KFS seconded the motion. The application is from Chris Vanek, KC3UIJ from Pittsburgh. He is a Technician class ham. Sponsors are K3STL, KC3PXQ and KC3LHW. Chris' application was approved with no exception. AB3GY made a motion to accept the application which was seconded by AJ3O. AB3GY made a motion to close the membership rolls which was seconded by W3BUW. The motion passed without exception. Membership now stands at 148.

Radio Officer Report: All the radios are working well. There was a problem reported with the 40 meter beam. This was traced to a bad PL259 which was replaced, resolving the problem. The new 10 meter vertical antenna is assembled and ready to install. We need a time with favorable weather to climb the tower and complete the installation.

Kitchen Report: The kitchen fund balance is \$87 plus some income yet to be counted. Kitchen supplies are good and replenished today.

VE Report: At the June VE session we had 3 new Technicians and 3 upgrades to General class. The next VE session is

July 16. We presently have no candidates signed up for the July session, but last month had 7 sign up in the week prior to the session. Because of the Parks On The Air event going on this weekend, we need to have at least 6 VEs for this session. Some of our regular VE examiners will be doing the POTA event.

Newsletter: The June issue of the *Q5er* is out. Jody is looking for newsletter submissions by July 15 for the August issue.

Facilities: Nothing to report this month. All is well.

Building Committee: Marty, AG3I, reviewed the results of the June 13 Board of Directors meeting. The BOD voted to proceed with the building expansion as originally voted by the membership over two years ago. Phase 1 is to modify the existing building to be ADA compliant by adding an addition on the north side of the building to contain two ADA compliant restrooms, widen the existing door opening and replace the exterior sidewalk leading to the new addition with one being ADA compliant. Phase 2 will be the expansion South to double the size of the meeting room. Funds for the Phase 1 expansion will use existing Unallocated funds from the treasury. Phase 2 meeting room expansion will use the funds previously allocated for the building expansion.

Calendar of Events:

July 9 & 10 – IARU Contest from Skyview July 10 – Somerset, PA hamfest. July 12 – Ice cream social at the clubhouse. July 16 & 17 – Support Parks On The Air weekend club competition. August 6 – Rescheduled DX Engineering & K3LR trip. August 13 – Uniontown Gab Fest. August 23 – Corn roast at the clubhouse. August 29 – Skyview Swap-n-Shop.

Old Business: No action on the purchase of a tower climbing safety harness and votes on last meeting.

New Business: The August Swap-n-Shop was discussed:

- John, WA3KFS, distributed the tickets to be sold by members to those in attendance. The remaining will be mailed.
- John is looking for prize donations. We had fewer offered last year, and would like to increase for this year.

de Don - WA3HGW

WA3BKD has donated one of his J pole 2meter/440 antennas.

The handicap porta-potty has been ordered.

Elmer Night: "Tall Guy" K3STL will do a presentation on QSL management.

Net Report: June net check-ins are 39, 39, 38, 35 and 37 for an average of 37.

50/50 Drawing: The total collected was \$31. The winner of \$15.50 was John, WA3KFS. John donated the proceeds to the club treasury.

Meeting Adjourned: A motion to adjourn was made by W3BUW and seconded by AJ3O. The motion passed without objection. The meeting was adjourned at 8:20 PM.

Respectfully Submitted,

Don Stewart – WA3HGW Secretary; Skyview Radio Society, Inc.



W3GH takes 1st place Multi/Multi High Power (Again) in the 2022 RTTY Round-up!

1.W3GH	223,608
2.NF3R	208,376
3.W8BAP	31,330
4.K5LRW	14,045

Congratulations all participating ops



A QRP Dummy Load

QRP and QRPp Power

One thing that is great about this hobby of ours is the diversity of the things that it offers.

We have ham bands in all portions of the RF spectrum to support both local and long distance communications. There is something going on in one or more of those ham bands 7x24.

We can choose from many different modes of communication: voice, Morse code, or one of the many digital modes now out there. And we do it over the air, wirelessly. (About the only communication mode we don't do is flag waving !)

We can use all different levels of transmit power. Our maximum power limit is very generous.

We can choose to rag chew, operate contests, join nets, or participate in public service events.

We can connect computers to our radios to provide operating support or add features to our stations.

When properly trained, we can volunteer to be participants in the government's auxiliary emergency communications service.

We are not limited to just using store bought plug and play equipment. We can experiment with and use equipment and/or antennas that we have built ourselves.

We can operate from home or we can operate from any remote location that we can get to. Vacation homes, beaches, public parks and mountain tops are all popular remote operating locations. (And yes, there is a "Walmart Parking Lots On the Air" activity.)

We can do any, or all of these things. It is really a "to each his own" kind of a hobby.

I have checked off most of those boxes at one time or another. The only one I have not really had any interest in is operating at the maximum power limit. I have spent many of my licensed years operating SSB, using 100-400 watt transmitters. Being computer oriented, I became interested in the small software defined radios (SDRs) whenever they showed up. I liked an affordable SDR transceiver kit called a SoftRock RXTX. While it would do any mode, that RXTX transmitter only produced one watt.

While one can use SSB when operating at lower power levels, it is more difficult to be heard whenever you are using SSB. One can be a whole lot more successful when using low power CW. But, after years and years of operating only SSB, my CW proficiency had faded badly.

Long story short, I committed to buying and building a SoftRock RXTX and using it on CW. I saw it as a way to experiment with low power and give me a reason to get my CW skills back. That RXTX build and setup involved my doing some modifications to the RXTX circuit and interfacing it to a custom Arduino based K3NG keyer that I built to obtain a real-time side tone and allow me to operate in a Semi-Break In Mode. But that is another story.

During my new pursuit of operating CW at a QRPp level (less than one watt output), I found that calling CQ did not get me very many responses. And answering other's CQs was not real productive either. I added a small amplifier to my RXTX to take me up to a CW QRP level (5 watts maximum). That helped a little. But I could often still spend a lot of time, without making a single contact. Even when using the so called QRP frequencies.

During this time period, I had also been working the monthly Straight Key Century Club (SKCC) Weekend Sprintathon (WES) events to improve my CW. I had typically been using 100 watts during these WES events. Noting that they also had a QRP class and a QRPp class, I tried doing QRP or QRPp for several months. While I did OK in the scoring for those low power classes, there were too many higher powered stations that were much more successful in answering CQs than I was. And quite often whenever I was calling CQ someone would not hear me, assume that it was an open frequency, and then begin to call CQ there. (It is easy to get an inferiority complex whenever you are using low power.).

de Jody – K3JZD

ı

I discovered the North American QRP CW Club (NAQCC) monthly Sprint events. During these monthly NAQCC QRP Sprint events, and the periodic NAQCC QRPp Sprint events, everyone was listening closely for weaker signals. This was a more of an ideal situation for me.

By this time, while I was still typically using my RXTX during the QRPp events, I was also using some of my other radios which allowed turning my power down to QRP levels.

For the regular June NAQCC QRP Sprint, I had used my K4 turned down to 4.9 watts. For the June NAQCC mW (QRPp) Sprint, I started out with my RXTX as usual. But a recent Windows 10 update had totally screwed up my SDR software configuration. So I turned my K4 down to just 0.9 watt and used it instead. (Yes, that was a lot of radio to use for working QRPp.)

I ended up being very successful in both of those June NAQCC Sprint events. I ended up in first place in the W3 call area in both of them. I was the overall high scorer in the mW Sprint, and I was the second highest overall scorer in the regular QRP Sprint. Best month that I have ever had for these events.

My antennas are not spectacular, so these results really surprised me.

6/24/22, 8:48 PM								NAC	CC Jun 2022 Sprint
		N	DR'	ТН	A	AFF	210	AN	QRP CW CLUB
SITE CONTENT					~				RP/CW Sprint (#212)
Home Awards Become A Member	N2CN C		nte .	Daeu	lte ar	a final			
Chalkinges Contests/Sedints	Final Re	80.843	inta -	Resu	its ai	e intai	32		
Autologger.	SWA - S								
<u>Resulta</u> General Rules Print a Schedule							lon F	inal	80-40-20 Antenna
Sprint Tips	W1 Divis	sion 30	29	59	10	10.00		01.04	400' END FED WIRE
Jun 2022 Sprint CW Assistance	AC1KV	34	32	66	13	858	x2	1716	40M EFHW @ 25'
CW Nets FAC/s/info	WB1GYZ WS1K		23 14			506 280		1012	sloping wee 69' Center Fed Inverted L & 200' Doublet 0 35'
Member List	6792033		375)			200		500	
Newsletter Pictures	W2 Divis		30	60	12	720	x2	1440	G5RV up 25'
QRP Works	W2 SH	22	22	44	12	528	x 2	1056	270' cf dpl 0 45'
>>> Contact Us <<<	K2CWM KN2G	14	17 14			340 224			Vertical (elevated) 55FT FANNED DIPOLE INVERTED VEE
ILTE HTML	W2 JEK	3	3	6	3	18	x 2	36	110 ft end fed wire up 20 ft
WSC 4.01	W3 Divis	sion 45	44	89	17	1513	-2	3026	40m Dipole 025', 80m 107' EFRW 0 20'
W3C cas	KC3MIO		34						Doublet 125' @ 45'
	K2DEP KE3V		31	10000		10.00			G5RV 0 27 ft
	AK3X	18	4			324 24			Fan inverted Vee @ 25' apex 102 ft inv vee@35ft twin lead feed/tuner
	W4 Divis	sion							
	K4BAI W1RCP		35 28						20M dipole 30'; 88' cfz 45'; 40M dip 35'; 80M inv 40m EFHW up 25 Feet sloping
	K4KRW	33	32	65	13	845	x 2	1690	Inverted V at 65'
	WB40MM W4NLT								G5RV at 35 feet 84 ft end fed in V configuration at 30ft
	KC5F	21	21	42	14	588	x2	1176	80m EFHW up about 40'
	K4JPN NDAOHD			41	13	533	*2		
		16	16			304			80 M CF Zepp Ground Mounted Vertice
6/24/22, 8:46 PM		16	16					769	
6/24/22, 8:46 PM		_		30	10	204	-2	769	Cround-Mounted Workford
6/24/22, 8:46 PM SITE CONTENT		_		30	10	204	RI		Cound Manufad Vertical
		_		30	10	204	RI		NQCC Jun 2022 mW
SITE CONTENT Home Awards Become A Member	VA3PE	N	OR	32 (T)	IA I A	ME	RI Ju		NQCC Jun 2022 mW
SITE CONTENT Homa Awards Become A Member Challenges ContestelSprints	VA3PE Final R	NCon	OR	32 (T)	IA I A	ME	RI Ju		NQCC Jun 2022 mW
SITE CONTENT Homa Awards Bacome A Member Chalkinges	Final R	N Comesults	OR nmen s	22 (T) (ts - 1 KEY	The se	ME ores	RI Ju are fi	TCAI me 202 nal.	AQCC Jun 2022 mW N QRP CW CLUB
SITE CONTENT Home Awards Bocome A Member Challenges Contestrations Autoboger	Final R SWA - S Call	N Con esults STRA QSOS	OR nmen s IGHT Mbrs	22 (T) (ts - 1 KEY	The se	ME ores	RI Ju are fi	TCAI me 202 nal.	NQCC Jun 2022 mW
SITE CONTENT Home Awards Bacome A Member Chalkenges Contests/Sprints Autotopper, Results General Rules Print a Schedule Sprint Tas	Final R SWA - S Call W1 Div:	N Con esults STRA QSOS	OR nmen s IGHT Mbrs	ets - 1 KEY	The so CATI Mul	ME ores GOR Sco	Ju are fi Bon	Tee CAI une 202 nal. Final	AQCC Jun 2022 mW N QRP CW CLUB 22 QRP/CW mW Sprint 80-40-20 Antenna
SITE CONTENT Home Awards Become A Member Challengen Contente/Spints Autokoper, Beaute General Rules Entri a Schedule Spint a Schedule Spint Tite, Jun 2022 mW CM Assistance	Final R SWA -: Call N1 Div. K1MZM KN1H	N Con esults STRA 2SOS ision 23 21	OR nmen s IGHT Mbrs 23 21	22 (1) (1) (1) (1) (1) (1) (1) (1)	The so CATH Mul	GOR 588	JL JL are fi Bon x2 x2	re 202 nal. Final	AQCC Jun 2022 mW NORP CW CLUB 22 QRP/CW mW Sprint 80-40-20 Antenna 40 Meter Dipole at 40 feet 400' END FED WIRE
SITE CONTENT Home Awards Become A Member Challeopen Contests/Spints Autobopen Basuts General Rukes Entri a Schedule Spint Tipa Jun 2022 mW CW Nets	Final R SWA -: Call WI Div. KIMZM KNIH WBIGYZ	N Con esults STRA QSOS ision 23 21 17	OR IGHT Mbrs 23 21 16	22 (T) tts - 1 KEY 246 422 33	The second secon	GOR Scores 690 588 264	Ju Ju are fi Y Bon x2 x2 x2 x2	CAI me 202 nal. Final 1380 1176 528	AQCC Jun 2022 mW N QRP CW CLUB 22 QRP/CW mW Sprint 80-40-20 Antenns 40 Meter Dipole at 40 feet 400' END FED WIRE Sloping wee
SITE CONTENT Home Awards Become A Member Challengen Contents/Spotots Autotogen Beaute Beaute Beaute Stater Tea Jun 2022 mW CW Assistance CW Nets FACISHING Member List	Final R SWA -: Call NI Div. KIMZM KNIH WBIGYZ KIYAN	N Con esults STRA QSOs 21 17 9	OF nmen s IGHT Mbrs 23 21 16 9	22 (T) tts - 1 KEY 466 422 33	The second secon	GOR Scores 690 588 264	Ju Ju are fi Y Bon x2 x2 x2 x2	CAI me 202 nal. Final 1380 1176 528	AQCC Jun 2022 mW NORP CW CLUB 22 QRP/CW mW Sprint 80-40-20 Antenna 40 Meter Dipole at 40 feet 400' END FED WIRE
SITE CONTENT <u>Homa</u> <u>Awards</u> <u>Become A Member</u> <u>Chalknoges</u> <u>Contents/Softras</u> <u>Autoboges</u> <u>Resulta</u> <u>General Rukes</u> <u>Print a Schedule</u> <u>Stafut Tiss</u> Jun 2022 mW <u>CW Assistance</u> <u>CW Mesistance</u> <u>CW Assistance</u>	Final R SWA -: Call WI Div. KIMZM KNIH WBIGYZ	N Con esults STRA QSOs 23 21 17 9 9	OF nmen s IGHT Mbrs 23 21 16 9	22 T ts - 1 KEY Pts 46 42 33 18	The set	Cores	Ju are fi Bon x2 x2 x2 x2	CAI me 202 nal. Final 1380 1176 528 216	AQCC Jun 2022 mW N QRP CW CLUB 22 QRP/CW mW Sprint 80-40-20 Antenns 40 Meter Dipole at 40 feet 400' END FED WIRE Sloping wee
SITE CONTENT Home Awards Become A Member Chalkingen Contentstikinfon Autotoper Results General Ruke Print a Schedule Sprint Tipa Jun 2022 nW CW Assistance CW Nets FACT/sinfo Member List Newsletter Pictures QRP Works	Final R SWA -: Call WI Div: KIMZM KNIH WBIGYZ KIYAN W2 Div: KA2KGP KN2G	N Com esults STRA 230s 21 17 9 9 ision 24 20	OF nmmen s IGHT Mbrs 21 16 16 6 9 23 20	22 The second s	The so	Cores	RI Ju are fi Bon x2 x2 x2 x2 x2 x2	720 1 CAI ane 202 nal. Final 13800 1176 528 216 21222 960	AQCC Jun 2022 mW N QRP CW CLUB 22 QRP/CW mW Sprint 80-40-20 Antenns 40 Meter Dipole at 40 feet 400' END FED WIRE Sloping wee G5RV Jr. 0 30' G5RV up 25' 55FT FANNED DIPOLE INVERTED VEE
SITE CONTENT Home Awards Become A Member Chalkingen ContentelSoftins, Autobogen Reautin General Rukes Print a Schedule Stafath Tites, Jun 2022 mW CW Assistance, CW Mesistance, CW Massistance, CW Massistance, CW Massistance, CW Mesistance, CW Mesistance, CH Mesi	Final R SWA -: Call WI Div: KIMZM KNIH WBIGYZ KIYAN W2 Div: KA2KGP KN2G	N Connesults STRA QSOs 23 21 17 9 9 ision 24 20 20 15	000 nmmen 3 1000 11 10 10 10 10 10 10 10	22 tts - 1 KEY Pts 46 42 33 18 47 40 29	The second secon	Cores	are fi Bon x2 x2 x2 x2 x2 x2 x2	720 1 CAI Inne 202 nnal. 13800 1176 528 216 12222 9600 406	AAQCC Jun 2022 mW N QRP CW CLUB 22 QRP/CW mW Sprint 80-40-20 Antenna 40 Meter Dipole at 40 feet 400' END FED WIRE Sloping we G5RV Jr. @ 30' G5RV up 25'
SITE CONTENT Home Awards Become A Member Chalkingen Contents/Sidnits Autokoper Beauts General Rukes Print a Schedule Sprint Tipa Jun 2022 nW CW Assistance CW Nats FACTISINO Member List Newsletter Pictures QRP Works	Final R SWA -: Call WI Div. KIMZM KNIH WB Div. KIYZM W2 Div. KAZKGP KNZG W2 SH	N Con esults STRA QSOS ision 23 21 17 9 9 ision 24 20 15 7 7	000 mmen s IGHT Mbrs 21 16 9 200 14 7	22 tts - 1 KEY Pts 466 422 333 18 477 400 29 14	The second secon	Cores	are fi Bon x2 x2 x2 x2 x2 x2 x2 x2 x2 x2 x2 x2 x2	728 1 CAI ane 202 nal. 13800 1176 528 216 1222 9606 406 406 140	AQCC Jun 2022 mW N QRP CW CLUB 22 QRP/CW mW Sprint 80-40-20 Antenna 40 Meter Dipole at 40 feet 400' END FED WIRE Sloping wee G5RV up 25' 55FT FANNED DIPOLE INVERTED VEE 270' cf dpl 8 45'
SITE CONTENT Home Awards Become A Member Chalkingen Contentstikinfon Autotoper Results General Ruke Print a Schedule Sprint Tipa Jun 2022 nW CW Assistance CW Nets FACT/sinfo Member List Newsletter Pictures QRP Works	Final R SWA -: Call WI Div. KIMZM KNIH WBIGYZ KIYAN W2 Div. KA2KGP KN2G W2SH K2CNM WB2LQF W3 Div.	N Com esults STRA QSOs 23 21 17 9 9 ision 24 200 15 7 4 ision	OF nmen s IGHT Mbrs 23 20 14 7 4	22 tts - 1 Pts 466 422 318 47 40 29 14 8	The set	Cores	22 RI Ju are fi 8 on x2 x2 x2 x2 x2 x2 x2 x2 x2 x2	728 1 CAN ane 202 nal. 13800 1176 528 216 1222 960 406 164	AAQCC Jun 2022 mW N QRP CW CLUB 22 QRP/CW mW Sprint 80-40-20 Antenna 40 Meter Dipole at 40 feet 400' END FED WIRE Sloping we G5RV Jr. 0 30' G5RV up 25' 55FT FANNED DIPOLE INVERTED VEE 270' of dpl 0 45' Vertical (elevated) iNVERTED L AT 30 FEET
SITE CONTENT Home Awards Become A Member Chalkingen Contents/Sidnits Autokoper Beauts General Rukes Print a Schedule Sprint Tipa Jun 2022 nW CW Assistance CW Nats FACTISINO Member List Newsletter Pictures QRP Works	Final R SWA -1 Call WI Div. KIMZM KNIH WBIGYZ KIYAN W2 Div. KAZKGP KNZG W2SH K2CMM WB2LQF	N Com esults STRA QSOs 23 21 17 9 9 ision 24 20 15 15 7 4 4 ision 29	OF IGHT Mbrs 23 21 16 9 23 20 14 7 4 28	22 tts - 1 Pts 466 422 318 47 40 29 14 8	The so CATH Mul	Cores	22 Ri Ju are fi Bon x2 x2 x2 x2 x2 x2 x2 x2 x2 x2 x2 x2 x2	728 1 CAI me 202 mal. 1380 1176 528 216 1222 960 406 140 64 1710 1274	Avanda Wartad Varian VAQCC Jun 2022 mW N QRP CW CLUB 22 QRP/CW mW Sprint 80-40-20 Antenns 40 Meter Dipole at 40 feet 400' END FED WIRE Sloping wee G5RV Jr. 0 30' G5RV up 25' 55FT FANNED DIPOLE INVERTED VEE 270' of dpl 0 45' Vertical (elevated) iNVERTED L AT 30 FEET 40m Dipole 025 Doublet 125' 0 45'
SITE CONTENT Home Awards Boone A Member Chalkrogen Contents/Sprints Autobagen Bauth General Rukes Entra Scheedue Sprint Tas Lun 2022 nW CW Assistance CW Nots FAT sinto Member List Newslaftar Fictures GRP Works >>> Contact Us <<<	Final R SWA -: Call WI Div. KIMZM KNIH WBIGYN W2 Div. KAZRGP KN2G W25H K2CM WB2LQF W3 Div. K3ZD	N Con esults STRA 23 21 17 9 ision 24 25 7 4 ision 29 25	COR IGHT Mbrs 23 20 14 7 4 28 20 20 14 7 4 20 20 20 20 20 20 20 20 20 20 20 20 20	22 tts - 1 KEY Pts 466 422 333 18 47 400 29 14 8 57	The solution of the solution o	Cores : Cores : Cor	22 Ri Ju are fi Bon x2 x2 x2 x2 x2 x2 x2 x2 x2 x2	728 1 CAN ane 202 nal. Final 1380 1176 216 1222 9606 400 64 17104 1274 1202	AAQCC Jun 2022 mW N QRP CW CLUB 22 QRP/CW mW Sprint 80-40-20 Antenna 40 Meter Dipole at 40 feet 400' END FED WIRE Sloping vee GSRV Jr. & 30' GSRV Jr. & 30' GSRV up 25' S5FT FANNED DIPOLE INVERTED VEE 270' cf dpl & 45' Vertical (elevated) iNVERTED L AT 30 FEET 40m Dipole &25
SITE CONTENT Home Awards Boone A Member Chalkrogen Contents/Sprints Autobagen Bauth General Rukes Entra Scheedue Sprint Tas Lun 2022 nW CW Assistance CW Nots FAT sinto Member List Newslaftar Fictures GRP Works >>> Contact Us <<<	Final R SWA -1 Call WI Div. KIMEM KNIH WB1GYZ KIYAN W2 Div. KAZRGP KNZG W2 SH KAZRGP KNZG W2 SH KAZRGP KNZG WB2 SH K3/RD KC3MIO WB8YYY AK3X	N Con esults STRA 23 21 17 9 9 ision 24 25 7 4 ision 29 25 6 6 6	CGHT Mbrs 23 21 16 9 23 20 20 20 20 20 20 20 20 20 20 20 20 20	xey KEY Pts 466 422 333 18 47 400 299 144 8 57 49 12	The solution of the solution o	Cores : Cores : Cor	22 Ri Ju are fi Bon x2 x2 x2 x2 x2 x2 x2 x2 x2 x2	728 1 CAN ane 202 nal. Final 1380 1176 216 1222 9606 400 64 17104 1274 1202	AAQCC Jun 2022 mW N QRP CW CLUB 22 QRP/CW mW Sprint 80-40-20 Antenna 40 Meter Dipole at 40 feet 400' END FED WIRE Sloping wee G5RV Jr. 0 30' G5RV up 25' 55FF FANNED DIPOLE INVERTED VEE 270' of dpl 0 45' Vertical (elevated) inVERTED L AT 30 FEET 40m Dipole 025 Doublet 125' 0 45' Bom EFHW at 30 feet
SITE CONTENT Home Awards Boone A Member Chalkrogen Contents/Sprints Autobagen Bauth General Rukes Entra Scheedue Sprint Tas Lun 2022 nW CW Assistance CW Nots FAT sinto Member List Newslaftar Fictures GRP Works >>> Contact Us <<<	Final R SWA -: Call WI Div. KIMZM KNIH WEIGYZ KIYAN W2 Div. KAZKGP KN2G W2 SH K2CMM WB2LQF W3 Div. K3JZD KC3MIO WB2YZ AK3X XK2F	N Con esults STRA QSOs 23 21 17 9 9 3 21 17 9 9 23 20 6 6 6 6 6 6 6 6 6	COR nmen s IGHT 16 9 23 20 14 7 4 28 24 6 6 6 22	**************************************	The second secon	Cores		728 728 728 728 728 728 728 728	Avand Worked Verties AAQCC Jun 2022 mW N QRP CW CLUB 22 QRP/CW mW Sprint 80-40-20 Antenna 40 Meter Dipole at 40 feet 400' END FED WIRE Sloping vee G5RV Jr. @ 30' G5RV JR. @ 30' G5R
SITE CONTENT Home Awards Boone A Member Chalkrogen Contents/Sprints Autobagen Bauth General Rukes Entra Schedules Sprint Tas Lun 2022 nW CW Assistance CW Nots FAT sinto Member List Newslaftar Fictures GRP Works >>> Content Us <<<	Final R SWA -: Call WI Div. KIMMM KNIH KNIH KNIH KIMM KIMM KA2KGP KIZG W2SH K2CWM WB2LQF K3JZD KC3MIO KC3MIO WB2YLY AK3X W4 Div.	N Con esults STRA QSOS ision 23 21 17 7 4 24 25 6 6 6 6 6 6 6 6 5 5 12 22 5 5 6 6 6 6	CGR IGHT Mbrs 23 21 21 16 9 23 20 0 14 7 4 24 24 6 6 6	**************************************	The set of	Cores		728 1 CAI Inne 202 Inne 202 Inn	Avanda Warted Vertices AVAQCC Jun 2022 mW N ORP CW CLUB 22 ORP/CW mW Sprint 80-40-20 Antenna 40 Meter Dipole at 40 feet 400' END FED WIRE Sloping wee G5RV Jr. 0 30' G5RV up 25' 55FT FANNED DIPOLE INVERTED VEE 270' cf dpl 0 45' Vertical (elevated) inVERTED L AT 30 FEET 40m Dipole 025 Doublet 125' 0 45' Bom EFHW at 30 feet 102 ft inv wee 035ft. 300 ohm feeders
SITE CONTENT Home Awards Boone A Member Chalkrogen Contents/Sprints Autobagen Bauth General Rukes Entra Schedules Sprint Tas Lun 2022 nW CW Assistance CW Nots FAT sinto Member List Newslaftar Fictures GRP Works >>> Content Us <<<	Final R SWA -: Call WI Div. KIMZM KNIH WBIGYZ KIYAN W2 Div. KAZRGP KN2G W2 SH K2CMM WB2LQF W3 Div. K3JZD KCSMIO WB2YZ AK3X W4 Div. KCSF K4JPN M4SM	N Con esults STRA QSOs ision 23 21 17 9 9 ision 24 20 15 6 6 6 6 6 6 6 6 6 6 15 11 18	COR IGHT Mbrs 23 21 16 9 23 20 14 7 4 28 24 6 6 6 6 22 13 11 8	**************************************	The second secon	Cores		728 728 728 728 728 728 728 728	Avand Worked Vertient AAQCC Jun 2022 mW N QRP CW CLUB 22 QRP/CW mW Sprint 80-40-20 Antenna 40 Meter Dipole at 40 feet 400' END FED WIRE Sloping we G5RV Jr. 0 30' G5RV up 25' 55FT FANNED DIPOLE INVERTED VEE 270' cf dpl 0 45' Vertical (elevated) iNVERTED L AT 30 FEET 40m Dipole 025 Doublet 125' 0 45' 80m EFHW at 30 feet 102 ft inv wee 035ft. 300 ohm feeders 80m EFHW up about 40' 80 M CF Zepp EFHW 40-10 0 35' Butternut HB6V Elevated 0'
SITE CONTENT Home Awards Boone A Member Chalkrogen Contents/Sprints Autobagen Bauth General Rukes Entra Schedules Sprint Tas Lun 2022 nW CW Assistance CW Nots FAT sinto Member List Newslaftar Fictures GRP Works >>> Content Us <<<	Final R SWA -: Call WI Div. KIMZM KNIH WBIGYZ KIYZM W2 Div. KAZRGP KNZG W2SH K2CMW WB2LQF K3/ZD KC3MIO WB2YY AK3Z KC5F K4/PN N4SD N4SD	N Con esults STRA QSOS ision 23 21 17 9 9 ision 24 25 6 6 6 6 6 6 5 11 29 25 5 11 8 9	COR IGHT Mbrs 23 21 16 9 23 20 14 7 4 28 24 6 6 6 22 13 11 8 9	22 tts - 7 KEY Pta 466 422 333 18 47 400 29 14 8 57 49 12 12 12 12 14 18 57 49 12 12 12 12 12 12 12 12 12 12	The second secon	Cores		728 1 CAN Inne 202 Inne 202 Inn	Avand Worked Vertices AVAQCC Jun 2022 mW N QRP CW CLUB 22 QRP/CW mW Sprint 80-40-20 Antenns 40 Meter Dipole at 40 feet 400' END FED WIRE Sloping vee GSRV Jr. 0 30' GSRV JR. 0 40' SUPPLY JR. 0 40'
SITE CONTENT Home Awards Boone A Member Chalkrogen Contents/Sprints Autobagen Bauth General Rukes Entra Schedules Sprint Tas Lun 2022 nW CW Assistance CW Nots FAT sinto Member List Newslaftar Fictures GRP Works >>> Content Us <<<	Final R SWA -: Call WI Div. KIMZM KNIH WBIGY KIYAN W2 Div. KA2KGP KA2KGP KA2KGP KA2KGP KA2KGP KA3JZD KC3MIO WB2LQF KA3JZD KC3MIO WB2LQF KA3JZD KC3MIO WB2LQF KA3JZD KC3MIO WB2LQF KA3JZD KC3MIO WB2LQF KA3JZD KC3MIO WB2LQF KA3JZD KC3MIO WB2LQF KA3Z KA3Z KA3Z KA3Z KA3Z KA3Z KA3Z KA3Z	N Con esults STRA QSOs ision 23 21 17 9 9 ision 24 20 15 6 6 6 6 6 6 6 6 6 6 6 15 11 18 9 9 11 16	COR IGHT Mbrs 23 21 16 9 23 20 14 7 4 28 24 6 6 6 6 22 13 11 8 9 9 11 16 16 9 14 16 16 16 16 16 16 16 16 16 16	**************************************	The second secon	Cores		728 728 728 728 728 728 728 728	Avand Worked Verties AVACC Jun 2022 mW N QRP CW CLUB 22 QRP/CW mW Sprint 80-40-20 Antenna 40 Meter Dipole at 40 feet 400' END FED WIRE Sloping we GSRV Jr. 0 30' GSRV
SITE CONTENT Home Awards Boone A Member Chalkrogen Contents/Sprints Autobagen Bauth General Rukes Entra Schedules Sprint Tas Lun 2022 nW CW Assistance CW Nots FAT sinto Member List Newslaftar Fictures GRP Works >>> Content Us <<<	Final R SWA -1 Call WI Div. KIMEM KNIME WBICYZ KIYAN W2 Div. KAZKGP KNZG W2G W2G W2G W2G W2G W2G W2G W2G W2G W2	N Con esults STRA QSOS ision 23 21 17 7 4 24 25 6 6 6 6 6 6 5 11 18 9 9 11 11 8 9 7	CGR IGHT Mbrs 23 21 16 9 23 23 20 20 20 20 20 20 20 20 20 20	22 tts - 7 KEY Pta 466 422 333 18 47 400 29 14 48 57 49 12 12 12 14 28 22 16 16 16 16 16 16 16 16 16 16	The second secon	Cores		728 1 CAN Inne 202 13800 1176 528 2166 1222 9600 4066 1400 1274 1200 966 1400 1274 1202 960 4066 1402 1222 2646 1766 1222 2646 1776 1222 2646 1776 1222 2646 1776 1222 2646 1776 1222 2646 1776 1222 2646 1776 1222 2646 1776 1222 2646 1776 1222 1222 1225 1226 1226 1226 1226 1226 1226 1226 1226 1226 1226 1226 1226 1226 1226 1226 1226 1226 1226 1226 1227 1226 1226 1226 1226 1226 1226 1226 1226 1227 1226 1226 1227 1226 1226 1227 1226 1227 1226 1227 1226 1227 1226 1227 1226 1227 1226 1227 1226 1227 1227 1226 1227 1226 1227 1226 1227 1226 1227 1226 1227 1226 1227 1226 1227 1226 1227 1226 1227 1226 1227 1226 1227 1226 1227 1226 1227 1226 1227 1226 1227 1226 1227 1226 1227 1226 1266 126	Avond Worked Vertices AVOCC Jun 2022 mW NORP CW CLUB 22 QRP/CW mW Sprint 80-40-20 Antenna 40 Meter Dipole at 40 feet 400' END FED WIRE Sloping wee G5RV Jr. 0 30' G5RV up 25' S5FT FANNED DIPOLE INVERTED VEE 270' cf dpl 0 45' Vertical (elevated) iNVERTED L AT 30 FEET 40m Dipole 025 Doublet 125' 0 45' 60m EFHW at 30 feet 102 ft inv wee 035ft. 300 ohm feeders 80m EFHW up about 40' 80 M CF Zepp EFHW 40-10 0 35' Butternut HFOV Elevated 8' Ground-Mounted Vertical 04 ft end fed in V configuration at 30ft

Q5er — The Official Newsletter of the Skyview Radio Society

Now these are small operating events. They are not cutthroat contests. There are hundreds, not thousands of participants. They are friendly events geared to QRP and QRPp folks to allow them to get together to see what they can accomplish at QRP or QRPp power levels.

During these two hour long NAQCC Sprint events, everyone is listening for the weaker signals. So it is much more rewarding experience.

I have seen that many who operate in these events do not submit their logs - they just like to get in there and make a few low power contacts.

I have also found that Summits on the Air (SOTA) and Parks on the Air (POTA) activators are also good listeners. I will often answer them while I'm using QRP or QRPp power levels. I have worked some DX stations while using both QRP and QRPp power levels.

With the SOTA, POTA, and the DX stations, I will often have to wait in line and then time my calls carefully in order to get through to them.

All in all, I remain amazed that a QRP or QRPp signal can make it though my rig selector switches, passive Power/SWR Bridge, antenna selector switch, 75 to 100 feet of coax and still radiate enough energy from a wire dipole to allow me to make contacts around the country and around the world. While a QRP signal may light up a small incandescent panel lamp, I do not think that a QRPp signal can do that. Think about that.

So, as you go forward with exploring all of the various aspects of ham radio that are available to you, give some thought to someday trying out some QRP CW operation, or maybe even some QRPp CW operation.

With today's transceivers that have an adjustable power control that can be easily turned to get down to QRP or QRPp power output levels, you do not have to buy anything. Just turn the knob.

Yes, you will have to learn CW if you do not already know it. But, I do not think that you will ever look back and say that leaning CW was a waste of time. Knowing CW allow you to open a lot more of the doors in our hobby.

Jody - K3JZD

01JUN22 News Flash

Movie theaters are now worried about having a popcorn shortage.

For our Millennial readers, a movie theater is a place you pay to watch a stranger's TV.

For our Gen Z readers, a TV is a large phone that doesn't have any social media accounts

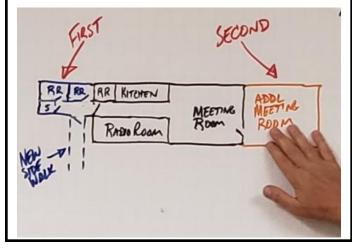
Look for some construction at the joint. As fully described in the July 5 Meeting Minutes (published here), there is a two part plan.

First step will be to add two ADA Compliant Rest Rooms to the back side of the club-



house building. Second step will be to expand the meeting room by going out to the front of the club-house building.

Here is a sketch showing what is currently being planned :



Used HF Transceivers - Caveat Emptor

de Jody - K3JZD

Disclaimer : This article, like most of my non-construction articles, is based on my observations and personal opinions. I do not pretend to be an expert in anything. However, I have found that once you have been in this hobby for a long time, you see the changes that occur and you can draw some conclusions. I share those conclusions and opinions here only to give you some things to consider.

Some time ago, the sage advice that was given to new General Class Licensees was to buy some less expensive used HF equipment and get on the air. By doing so, you could get a feel for what others were using and what sounded good on the air. You could quiz other operators to learn how satisfied they were with their equipment. You could find out from them what they would buy if they were buying something new today.



That was good advice back then because most HF ham equipment was built with common discrete components and was repairable. And being tube based, the radios were generally quite durable. With those older radios, it was almost impossible to get stuck with a used HF radio that couldn't be repaired.

Following this 'buy less expensive used equipment first' strategy, one could then take their time to decide what to buy next. One could target a new radio if one could afford to do so. If not, then moving up to a more expensive used radio



might be a more suitable strategy. Either way, one could be on the air and continue to enjoy operating while saving up the money for their next purchase.



However, that started to become bad advice shortly after digital frequency displays began to appear on the HF ham equipment. Initially these digital frequency display units were driven by circuit boards that contained common discrete digital logic integrated circuits (ICs or chips). If a portion of the digital frequency display quit working, then replacing one or more of these discrete chips would usually get it going again. But, if it was not a chip problem, then it usually meant that the digital display unit or display panel needed replaced.



While these earliest discrete digital logic chips have remained readily available even up until today, the problem soon became the availability of replacement digital display units or panels. Digital display panels are constantly being improved upon. As the manufacturers designed, manufactured, and sold their newest digital display panels, they ceased manufacturing their older digital display panels. So, as time goes on, the older digital display panel that you now need to repair your particular radio may have become obsolete and no longer available.

A HF radio with an obsolete and unavailable digital display panels that has burned out segments, or has gone completely dark, would put that HF radio out of business unless it also had a mechanical frequency indicator. All of the other sections in the radio may still be functioning fine, and the knob may still change the frequency, but not having any frequency displayed makes the radio rather hard to use.



As larger display panels began to appear that showed you more than just the frequency, things got much worse. These more complex display panels required more complex circuits to drive them. This meant driving them from either custom large scale integration (LSI) chips or from small dedicated custom computer chips mounted on display driver boards. With these radios, in addition to these more complex display panels becoming obsolete and unavailable, the complex custom components used to drive them can also became obsolete and unavailable. And whenever you have lost one of these large display panels, you will lose visibility to more than just the frequency indication.

A HF transceiver that uses a digital display panel, that had cost hundreds or thousands of dollars whenever it was new, can be reduced to being a paperweight once it ages and an obsolete and unavailable display panel or display panel driver circuit fails. Perhaps you had bought this transceiver used and work-



ing well, and you had obtained it at a pretty decent price. But, if that obsolete and unavailable display panel or display driver board goes out, it may suddenly totally lose all of its value.



About all you can hope for is that the manufacturer has kept a large inventory of all of their display panels and display driver boards for that particular radio. But, if you had bought it used at a decent price, you will probably not like what that manufacturer is going to want to charge you to repair it.

Even if he was willing to sell you those obsolete NOS (New Old Stock) parts out of his remaining inventory, you will probably not like his parts price either. And, things are now pretty tight and tiny in most of the newer HF radios, which makes doing any self replacement much more difficult.



Q5er — The Official Newsletter of the Skyview Radio Society

All of this is leading up to my suggestion to be very careful about buying any used HF radio that has any kind of a digital display panel or more complex display panel. If you do buy an older one, I think that you want to get it at an extremely good price. And you will need to understand that whenever the display goes out, it is probably going to be reduced to having zero value and will only be good for parting out or recycling.

If you buy a newer used HF radio, initially there is less of a risk of getting one with obsolete and unavailable display panel parts. But as it ages, you will have to consider the possible risk of you having to pay to have a display problem repaired. And if you keep it long enough, then you are going to eventually run into the risk of finding out that your display panel parts have become obsolete and unavailable. So, I think that you will always want to get any newer used HF radio at a great price.



No, I do not know exactly where the dividing line is between an 'older' and a 'newer' used HF radio. Nor do I know what an 'extremely good price' or a 'great price' would be. It has been my experience that most hams who are selling their used HF radios have a very hard time coming down to what the buyer would consider to be a 'great price' or an 'extremely good price'. The seller knows what he paid for it. And since it is still working fine, he generally feels that it is worth far more than the buyer is willing to pay. Most likely the seller has not considered how the sudden loss of a display could either create a large repair bill or render that radio useless whenever he priced it for resale.

Unfortunately, our newer ham radio equipment has now become like most other consumer electronics : disposable. You will certainly get a lot more features for your money. But like it or not, this newer equipment has become disposable. As time goes on, I think that the only thing that will sell well at the hamfests will be the old classic HF radios that still have mechanical frequency indicators. I think that those who bring out their newer HF radios that have digital frequency panels or have the more complex display panels will probably be taking them back home with them because they are holding out for more money than the educated buyers are willing to risk.



I think that the newer HF transceivers with the custom DSP circuits, and the very newest SDR transceivers with custom embedded computers in them, will be even harder to sell as used radios. They now add in new risks of encountering obsolete and unavailable custom DSP components and obsolete and unavailable custom embedded computers. So, as these newest HF transceivers show up as used radios, I think that they represent an even larger purchase risk.

As hard as it is to get used to, I've come to think that the strategy of spending a lot of time making decision on what HF transceiver to buy, saving up enough money to buy it, and then planning on keeping it until it dies will become the new normal. I think that any older but still working HF transceivers that you presently own that you want to move out of your shack in order to make space for your new purchase will probably have to be gifted.

So, as you consider making your new HF transceiver purchases, keep these thoughts in mind. And as you give advice to new General Class Licensees, do not steer them into any making any newer used equipment purchases without making them aware of the increased risks. If they say that their budget only allows them to buy used HF equipment, make sure that they know that they need to obtain that used HF equipment at a very good price and they also need to be aware that an obsolete component failure could reduce it to becoming completely worthless.

Jody – K3JZD

Lesson Learned

de Bob – WC3O

At the clubhouse we have Heil headsets at each of the three HF stations. They hang on a hook under the radio bench, below each radio. We've had these headsets for years. Well, time moves on and normal wear and tear occurs. All three sets were showing their age. There are inner pads that cover the speakers in each cup. There are the vinyl cushions that rest against your head (Those were still in good condition). There are covers that isolate between the cushions and your head. There is a windscreen on the boom mics. All of these items are available through Heil Sound as replacement parts when the time comes. Well, the time came for all three headsets at the club. We replaced the inner pads and the outer covers that go over the vinyl cushions. But that's not what this article is about! This article is about the windscreens for the mics.

Heil wants \$6.00 for these little pieces of foam. 6 bucks. Me, being a cheap ham, wanted to do better. I found someone on ebay selling similar size windscreens for a fraction of the cost of the Heil part. I ordered them. I received them. I installed them. They fit pretty well. Yipee!

A while later using the headsets I started to realize they don't sound quite right. With the radio monitor on I could clearly hear my breath. My Ps were popping and my Ss, well it was sibilance city! I remembered these headsets sounding much better.

As it turns out there is more to those windscreens than just simple foam. I bit the bullet and replaced all of the crappy windscreens with the correct Heil part.



BOOM! The headsets once again sounded great! No more breath. No more Ps. No more SSSSSSs.

Short story long, just get the right part. It was too easy.

Bob - WC3O

Skyview Table

de Jody – K3JZD

At the Skyview Swap & Shop, we always have our famous Swap & Shop Table.


The Swap & Shop Table always has a very broad selection of items for sale. They are either items that have been donated to Skyview or items that are there on consignment from Skyview Members.

Now is the time to look around and see what you have laying around that you no longer use and are willing to donate to Skyview. Ham related items are best, but computer related items, power tools, and other electronic or electrical items also sell well.

If there are items that you would like to donate to Skyview, bring those items to Skyview on or before Saturday morning, August 27th. Skyview members will price them to sell and promote them during the Swap & Shop. All proceeds from the sale of these donated items will go to Skyview.

If you have an item that you would like to place on the Skyview Table as a consignment item, you must bring your item to Skyview on or before Saturday morning, August 27th. You must put your selling price on your item and you must tell the Skyview member who receives it what your minimum acceptable selling price is (Note that most attendees who shop the Skyview Table are looking for bargains). The proceeds from the sale of your consignment item will go to you. If you wish to donate a portion of that back to Skyview for handing your item, that is up to you.

And, while doing your Swap & Shop shopping, be sure to stop at the Skyview Table. There are always lots of bargains there. And like most tables, the deals on the remaining items get better as the day goes on. The Skyview Table will be located near the Skyview Kitchen Pavilion, so stop there after you have filled up on Skyview Burgers and Dipole Dogs.



The Uniontown Amateur Radio Club – W3PIE will conduct our <u>72nd Annual GABFEST</u> on a <u>NEW DATE</u> Saturday, August 13th, 2022!

The gates open around 8:00 AM with vendors welcome at any time prior to 8:00 AM! As current Covid-19 restrictions are changing frequently, please check our web site <u>www.w3pie.org</u> for Covid 19 restriction updates, if any. Social distancing is a must!

The GABFEST will be held at the Radio Club Grounds located on Old Pittsburgh Road just off Northgate Highway/RT 43 Mon Fayette Expressway--- near RT 51 and US RT 119 in Uniontown, PA

Talk in will be provided on 147.045 + (Full Time PL 131.8) Just call for W3PIE Gabfest Talk-In. This talk-in is provided for directions and Gabfest information. No check in is needed if you know how to get here!


As always, free parking is available! Refreshments available! Free Swap-N-Shop Set-up with registration! Check our web site prior to the event for Covid 19 Restriction Updates.

Hamfest Prizes for our event
1 st Prize- Yaesu FTM200DR VHF/UHF Fusion Mobile Radi
2 nd Prize- Yaesu FTM3100R VHF Mobile Radio
3rd Prize- Yaesu FTM3100R VHF Mobile Radio
Other prizes to be determined

Address of UARC-W3PIE is 433 Old Pittsburgh Rd, Uniontown, PA

Contact Tony Alviar 724-430-1277 (M-F 8-4) or George Syner 724-439-1554 (leave message if no answer) if more information is needed. Also, Information is available anytime on 147.045 + (Full Time PL 131.8). Additionally- email <u>officers@w3pie.org</u> for information

Look forward to seeing everyone this year!



Welcome New Members !!	Skyview	Skyview Radio Society Roster as of 31 JUL 22					
	NM3A	KB3 HPC	N3 MRU	KC3 SDJ			
Malaama the following Clumiow Dadie	N3AFS	KA3 HPM [SK]	KS3N	KC3 SKX			
Welcome the following Skyview Radio	KB3APD	K3 HSE	G4 NFS	KC3 SNZ			
Society Members who have joined us	NAØ B	KB3HXP	KB3 NSH	KB3 SOU			
	WI8B	AC3HZ	AJ3O	K3 STL			
since publishing the June 2022	N3BAH	AG31	WC3 O	KC3 STS			
newsletter:	W3BUW	AC3IE	WO3 O	KC3 STV			
	KF3C	KC3IIO	KC3OCA	KB3 SVJ			
	KC3CBQ	W3IU	KC3OCB	KC3 TEX			
	K2CI	K3 JAS	KC3OCC	WV8 TG			
	K3CLT	KG4 JBB	K3 OGN	N3 TIN			
	K3DCG	N3 JLR	N3 OIF	W3 TLN			
	KC2EGL	KA3JOU	KB3 OMB	N3 TTE			
	KC3EJC	ND9JR	KB3ORO	AG3 U			
KC3UIJ - Chris Vanek - Pittsburgh 15235	AB3ER	K3 JZD	NK3P	NS3 U			
Ŭ	N3ERW	KC3KEI	K3 PC	KC3 UIJ			
	K3ES	WA3KFS	KC3PEM	N3 UIW			
	KB3EYY	KB3KHR [SK]	KC3PIM	W3 UY			
	AC3EZ	ACØKK	K2 PMD	KX3 V			
	WB3FAE	K3KR	KE3PO	K3 VRU			
	K3FAZ	W4KV	W3 PRL	N3 VXT			
Remember that something is going on up at	KC3FEI	KC3KXZ	KC3PSQ	W3 VYK			
'the joint' every Tuesday. Sign up for the	K3FH	WE3L	KC3PXQ	N3 WAV			
	K3FKI	WA3LCY	NU3Q	K3 WM			
K3MJW Groups.io Reflector to get the latest	KC3FWD	KC3LHW	WQ3 Q	N3 WMC			
news and event announcements by email.	AC3 GB	W3LID	KC3QAA	K3 WWP			
	N2GBR	WB3LJQ	KC3QIR	N3 XF			
	AC3GE	KB3LND	KC3QWF	KB3 YJQ			
If you are a reader who is interested in becoming a	KC3GIL	K3LR	NJ3R K3RAW	W3 YNI			
Skyview member, then go to:	KC3 GIN KC3 GPM	KC3LRT AB3LS	K3 RMB	W3 YNX WA3 YWU			
	K3GT	KC3LZH	KC3RPE	K3 ZAU			
http://www.skyviewradio.net/ for information.	AB3GY	N2MA	KC3RPP	W3 ZVX			
	KC3GZW	KC3MBM	W3 RRK	VVJZVA			
	NC3H	N3MHZ	12 RTF				
If you are a reader who is not yet a ham, and you	NY9H	KC3MIQ	KD3RVR				
are interested in becoming a ham, , then go to:	WB3HFP	K3MJ	KQ3S				
http://www.skyviewradio.net/ for information.	WA3HGW	K3MRN	K3 SBE				
		Call Signs are being p ation. (Unable to pu					

This Box is Empty

I AM THE .2% I'M A LICENSED HAM RADIO OPERATOR

Q5er — The Official Newsletter of the Skyview Radio Society

Kul - Links

Jody - K3JZD

There is lots of stuff out on the Internet... Some of it can brighten your day. Some of it can educate you.

I can't really copy and past it all in here. But, I can point you at some of it

Paul - K2PMD sent in this link to what could be considered a poor man's Geochron. It has lots of features, it will run on older PCs, and it is at a price that most hams will like :

https://www.g4eli.com/world-map

I'll consider any Kul - Links that you find. Email then to me at: K3JZD AT ARRL DOT NET They might just end up in the next issue

Previous Issues

Previous Issues of the Q5er are available at

http://www.nelis.net

Next Newsletter will be October 1, 2022 Closing Date For Submissions : Sep 15, 2022 K3JZD AT ARRL DOT NET

Become Well Known Publish in the Q5er

The Q5er goes to other clubs and is available to all on our web site.

Submissions to : K3JZD AT ARRL DOT NET

>>>>> WARNING <<<<<<

An Alarm System has been installed up at the joint. Do Not go in there on your own until you learn how to disarm and rearm it.

**** Skyview VE Testing ****

For Testing Dates, See : http://www.arrl.org/find-an-amateur-radio-license-exam-session Time: Usually 8:15 AM

Location: Skyview Clubhouse Meeting Room 2335 Turkey Ridge Rd New Kensington PA 15068-1936

> Contact: William C. Dillen (724) 882-9612 Email: bdillen@comcast.net

Please E-Mail or call to register!!! While walk-ins are accepted, the exam session may be cancelled if no candidates are scheduled.



Q5er Editor & Publisher: Jody Nelis - K3JZD

This newsletter may be freely forwarded.

Permission is granted to other Amateur Radio publications to reprint articles from this issue, provided the original author and *"The Skyview Q5er"* are credited.

email your comments and article submissions to: K3JZD AT ARRL DOT NET



Come up to the Skyview Clubhouse on any Tuesday and ask !!! And See : <u>https://tinyurl.com/y79tqsr8</u>

All General Information about the Skyview Radio Society is at <u>http://www.skyviewradio.net</u>

Subscribe to K3MJW **groups.io** reflector for All Current News & Activities : <u>https://groups.io/g/K3MJW</u> If you want to keep up with what is going on NOW, that is the place - have it forward msgs to your email



Is this how your dining room looks ?? Send in pictures of your Ham Shack